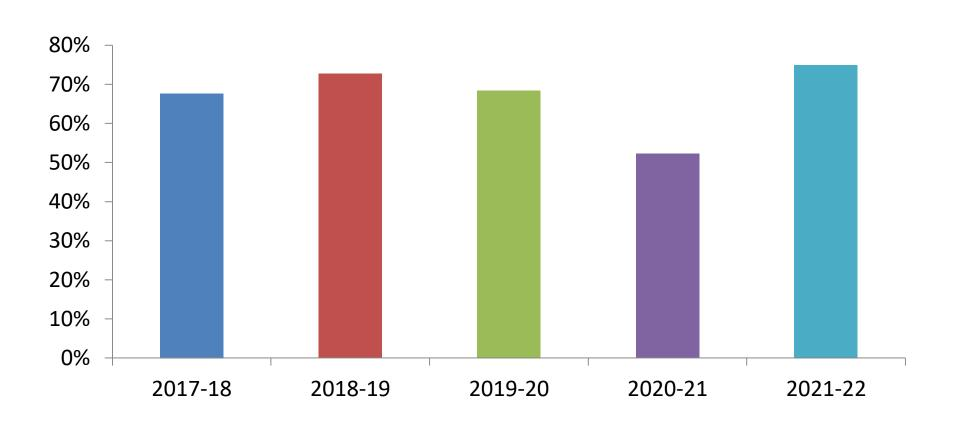
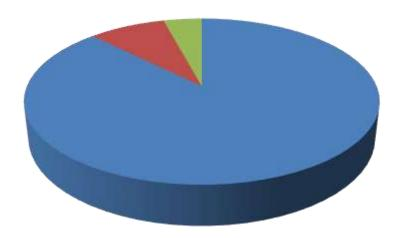
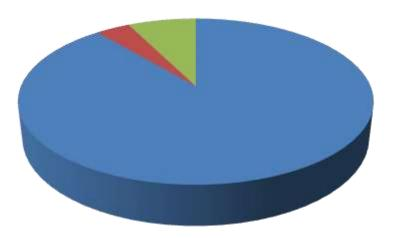
Department of Food Technology School of Chemical Technology Harcourt Butler Technical University, Kanpur

Food Technology Placement Statistics of 2017 -2022



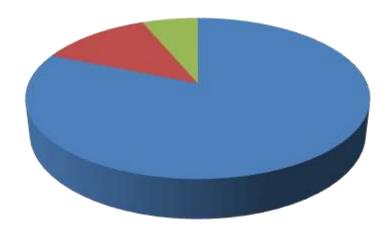


- No. of Students Placed in Companies or Government Sector (21)
- No. of Students Admitted to Higher Studies with Valid Qualifying Scores (GATE, CAT or equivalent State or National Level Tests, GRE, GMAT, etc.) (2)
- No. of Students turned Entrepreneur in Engineering/Technology (1)

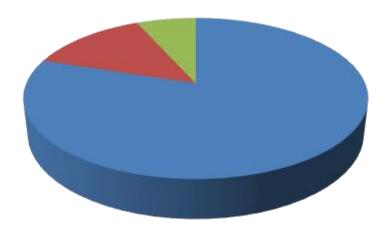


- No. of Students Placed in Companies or Government Sector (24)
- No. of Students Admitted to Higher Studies with Valid Qualifying Scores (GATE, CAT or equivalent State or National Level Tests, GRE, GMAT, etc.) (1)
- No. of Students turned Entrepreneur in Engineering/Technology (2)

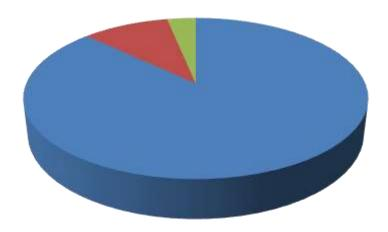




- No. of Students Placed in Companies or Government Sector (13)
- No. of Students Admitted to Higher Studies with Valid Qualifying Scores (GATE, CAT or equivalent State or National Level Tests, GRE, GMAT, etc.) (2)
- No. of Students turned Entrepreneur in Engineering/Technology (1)



- No. of Students Placed in Companies or Government Sector (21)
- No. of Students Admitted to Higher Studies with Valid Qualifying Scores (GATE, CAT or equivalent State or National Level Tests, GRE, GMAT, etc.) (2)
- No. of Students turned Entrepreneur in Engineering/Technology (1)



- No. of Students Placed in Companies or Government Sector (27)
- No. of Students Admitted to Higher Studies with Valid Qualifying Scores (GATE, CAT or equivalent State or National Level Tests, GRE, GMAT, etc.) (3)
- No. of Students turned Entrepreneur in Engineering/Technology (1)

Department of Food Technology School of Chemical Technology Harcourt Butler Technical University, Kanpur

STUDENT PLACEMENT REPORT					
Recruiters	2017-18	2018-19	2019-20	2020-21	2021-22
TCS	-	3	-	1	-
EVALUESERVE	-	2	1	1	4
POLESTAR SOL.	-	1	-	-	-
ADANI WILMAR	2	1	2	1	-
JUBILANT FOODS	2	3	-	1	1
Global Logik	-	-	1	-	-
RLRC PVT. LTD.	-	2	-	-	-
Hovis	-	-	-	1	-
FARELABS	2	3	-	-	-
BHAGWATI FOODS PVT. LTD.	1	2	-	-	-
EVEREST BEVERAGES	1	2	-	-	-
CARGIL	-	1	-	-	-
UMR TECH.	-	1	-	-	-
MMIT KANNAUJ	-	1	-	-	-
CREMICA FOODS	3	2	-	-	-
MOTHER DAIRY FRUITS &					
VEGETABLES	1	-	-	-	-
BANK OF BARODA	1	-	-	-	-
SBI	-	-	-	-	-
HEALTHCARE ENERGY FOODS	1	-	-	-	-
PNB	1	-	-	-	-
ITC	3	-	1	-	3
STRATBEANS	1	-	-	-	-
CHARBHUJA IND.	1	-	-	-	-
VALUE SEED	1	-	-	-	-
GLOBAL LOGIC	-	-	-	1	-
UNITED BREWERIES	-	-	5	6	1
Pernod Ricard	-	-	-	-	3
HUL	-	-	-	-	1
Alfa Laval	-	-	-	-	1
Hexagon nutrition	-	-	-	-	1
Cognizant	-	-	-	-	1
Paytm	-	-	-	-	1
Valency International	-	-	-	-	2
Aditya Floor Mills	-	-	-	-	1
Chhattisgarh agro Food Corporation	-	-	-	-	1
Mrs Bector Food Specialities	-	-	3	2	2
C.P.Milk and Food products	-	-	-	3	-
B.L. Agro	-	-	-	1	-
Placed in Company	21	24	13	12	27
	1	2	1	1	1
Entrepreneur	1	2	1	1	*
Entrepreneur Higher Studies	2	1	2	2	3

5.50

8.04

7.00

6.5

22.0

Highest Package (In Lakhs/Annum)